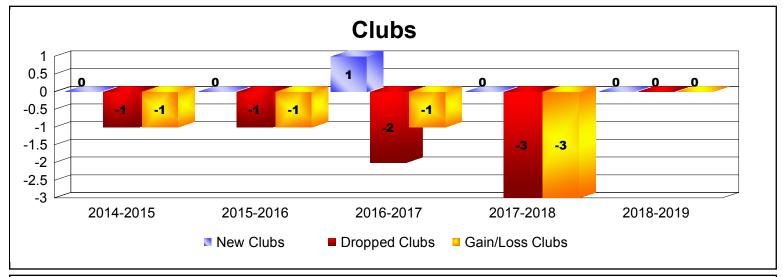
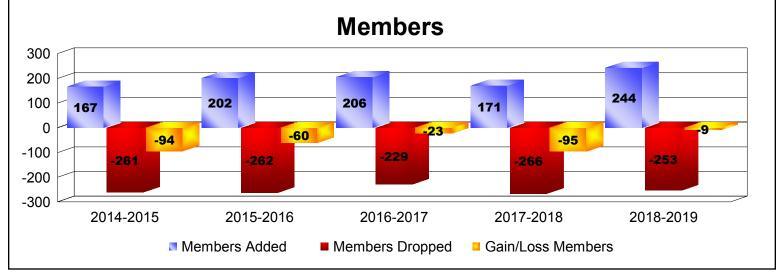
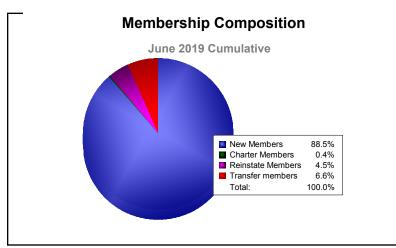
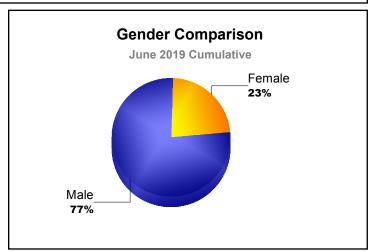
District 1 J As of June 2019 Cumulative

Year	New Clubs	Dropped Clubs	Gain/ Loss Clubs	New Members	Charter Members	Reinstate Members	Transfer Members	Total Member Added	Total Members Dropped	Gain/ Loss Members
2014-2015	0	-1	-1	147	1	11	8	167	-261	-94
2015-2016	0	-1	-1	186	0	14	2	202	-262	-60
2016-2017	1	-2	-1	158	24	7	17	206	-229	-23
2017-2018	0	-3	-3	157	0	10	4	171	-266	-95
2018-2019	0	0	0	216	1	11	16	244	-253	-9
Average	0	-1	-1	173	5	11	9	198	-254	-56









MBR0065 Page 1 of 1 10/3/2019 3:06:33PM